

ita YOUR TICKET.

ITA Performance Measurement Report

Updated to November 30, 2015

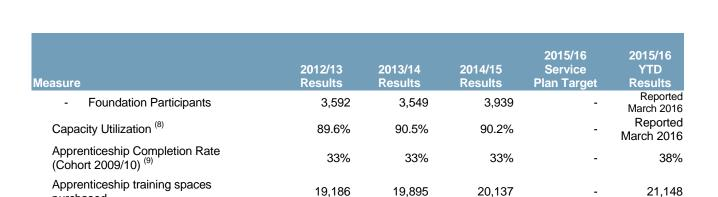




Service Plan Performance Indicators - November 30, 2015

Measure	2012/13 Results	2013/14 Results	2014/15 Results	2015/16 Service Plan Target	2015/16 YTD Results
Goal 1: Demonstrate increased industry eng apprentices	agement in ski	lls training and	d number of en	nployers spons	oring
Sponsor Value Index (1)	76	77	77	78	Reported March 2016
Total Registered Sponsors (2)	9,188	9,548	9,958	10,500	10,033
Goal 2: Align funding for apprenticeship trai demand	ning investme	nts and service	es to meet labo	our market need	ls and jobs in
Percentage of ITA Funded Foundation Seats in Top 10 In-Demand Trades (3)	72% (2013/14)	72%	72%	74%	72%
Number of Credentials Issued	8,042	7,059	7,514	7,560	5,273
Goal 3: Align policies and programs to supp including apprentice harmonization and mob			ovincial and Pa	n-Canadian init	iatives,
Implementation of Harmonized Red Seal Trades ⁽⁴⁾	n/a	n/a	n/a	100%	Reported March 2016
Goal 4: Demonstrate improved outcomes inc and under-represented groups. Satisfaction with ITA Credentials ⁽⁵⁾	cluding comple	etion rates and	transition to e	mployment for	youth, adults
- Employers	78	77	79	80	Reported March 2016
- Credential holders	86	84	85	86	Reported March 2016
Continuation from Foundation to Apprenticeship ⁽⁶⁾	51%	54%	57%	56%	56%
Miscellaneous Measures					
Total Registered Participants: (Foundation 2015/16 YTD Results not included until March 2016)	38,633	41,283	43,370	-	39,134
- Adult Apprenticeships	31,703	33,487	34,934	-	35,306
- Youth Apprenticeships (SSA) (7)	3,338	4,247	4,497	-	1,981
- Youth Program Participants	n/a	n/a	n/a	-	2,015





Notes:

purchased

- (1) An indication of the value attached to apprenticeship and sponsorship outcomes by sponsors of apprentices. Survey based measurement on a 100-point index.
- (2) The number of employers or organizations acting in the role of apprentice-sponsor. In August 2015, ITA has improved its methodology to track youth participating in trades training programs and as a result, those sponsors who had been attached to the youth ACE IT program are no longer counted in this measure. In addition, ITA's activities to encourage apprentice completion have decreased the sponsor count as some employers are no longer sponsors once their apprentices become certified.
- (3) Top 10 Trades in Demand (with Foundation programs) are: Carpenters; Heavy Equipment Operators (except cranes); Electricians (except industrial and power system); Welders and related machine operators; Steamfitters-Pipefitters; Sprinkler System Installers; Construction Millwrights and Industrial Mechanics; Heavy-Duty Equipment Mechanics; Plumbers; and Bakers.
- (4) Data Source: Canadian Council of Directors of Apprenticeship (CCDA), New West Partnership, Pan-Canadian Apprenticeship Mobility Protocol.
- (5) Is an indication of the value attached to the primary system outcome by its two customer groups. Survey based measurement on a 100-point index.
- **(6)** This measures the percentage of individuals who successfully complete a Foundation program and become an apprentice registered with the ITA 12 months from their Foundation credential achievement date.
- (7) In August 2015, ITA has improved its methodology to track youth participating in trades training programs and as a result, participants in the youth ACE IT program will no longer register as youth apprenticeships. Prior year results have not been restated.
- (8) A weighted average of both apprenticeship and foundation program post-secondary seat utilization, reflecting percent of ITA-funded seats filled by registered participants.
- **(9)** Completion rate is a measure of the number of apprentices who have completed their program and obtained their Certificate of Qualification within 6 years of registration. The completion rate is calculated quarterly and then reported on a cumulative basis throughout the year. In the 2009/10 fiscal year, ITA implemented new software that enabled better tracking of apprentices from the modular welding program and cohorts from that program are now included in completion rate tracking.



New Apprentice Registrations

	Month Total	Year to Date Total
Fiscal 2012/13 *		15,461
Fiscal 2013/14 *		15,482
Fiscal 2014/15 *		15,648
April 2015	923	923
May 2015	1,186	2,109
June 2015	1,207	3,316
July 2015	1,000	4,316
August 2015	984	5,300
September 2015	1,183	6,483
October 2015	1,203	7,686
November 2015	1,019	8,705

Credentials Awarded

	Certificate of Qualification		Certificate of Completion	
Year-to-Date	Completed Industry Training Program	Challengers	Foundation ⁽¹⁾	Total
Fiscal * 2012/13 as of March 31, 2013	6,620	1,422	4,948	12,990
Fiscal * 2013/14 as of March 31, 2014	5,845	1,214	5,166	12,225
Fiscal * 2014/15 as of March 31, 2015	6,181	1,333	6,136	13,650
Fiscal * 2015/16 as of November 30, 2015	4,119	1,154	5,294	10,567

^{*} APRIL 1 - MARCH 31

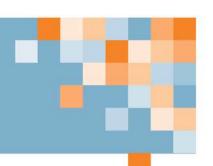
(1) Successful completers of Foundation Programs are issued a Certificate of Completion and receive credit towards an apprenticeship.



Active Apprenticeships by Industry Training Program As of November 30, 2015

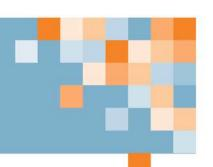
Industry Training Program	Number of Active Apprenticeships	Number of Active Youth (SSA) Apprenticeships ¹
Aircraft Maintenance Technician	167	3
Aircraft Structural Technician	75	-
Appliance Service Technician	63	1
Arborist Technician	47	-
Architectural Sheet Metal Worker	211	2
Asphalt Paving/Laydown Technician	24	-
Automotive Glass Technician	89	4
Automotive Painter (Automotive Refinishing Technician)	49	-
Automotive Refinishing Prep Technician	164	19
Automotive Service Technician	2,214	130
Baker	278	17
Boilermaker (Construction Boilermaker)	132	-
Boom Truck Operator - Folding Boom unlimited tonnage	1	-
Boom Truck Operator - Stiff Boom unlimited tonnage	11	-
Bricklayer (Mason)	168	7
Cabinetmaker (Joiner)	338	27
Carpenter	4,513	300
Climbing Arborist	8	-
Community Antenna TV Technician	1	-
Concrete Finisher (Cement Mason)	132	3
Construction Craft Worker	223	15
Construction Electrician (Electrician)	7,462	224
Cook	5	-
Dairy Production Technician	107	91
Dairy Production Technician 2	1	-





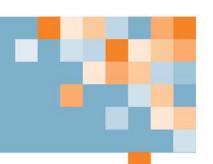
Industry Training Program	Number of Active Apprenticeships	Number of Active Youth (SSA) Apprenticeships ¹
Diesel Engine Mechanic	88	2
Domestic/Commercial Gasfitter (Class B)	268	7
Drywall Finisher	48	6
Electric Motor System Technician (Winder Electrician)	31	-
Embalmer	2	-
Embalmer and Funeral Director	51	-
Floor Covering Installer	46	2
Funeral Director	9	-
Gasfitter (Class A)	20	-
Glazier	291	7
Hairstylist (Cosmetologist)	1,047	102
Heating Technician	17	2
Heavy Duty Equipment Technician	1,509	95
Heavy Equipment Operator	430	16
Inboard/Outboard Mechanic	26	-
Industrial Electrician	164	1
Industrial Mechanic (Millwright)	1,340	32
Instrumentation and Control Technician (Industrial Instrument Mechanic)	338	5
Insulator (Heat and Frost) (Heat & Frost Insulator)	183	-
Ironworker (Generalist)	232	4
Ironworker (Reinforcing)	59	-
Landscape Horticulturist	257	15
Lather (Interior Systems Mechanic) (Wall & Ceiling Installer)	231	4
Locksmith	30	1
Log Builder	1	-
Lumber Manufacturing Industry - Benchperson	1	-
Machinist	313	15
Marine Fitter	14	-





Industry Training Program	Number of Active Apprenticeships	Number of Active Youth (SSA) Apprenticeships ¹
Marine Mechanical Technician	43	2
Marine Service Technician	69	-
Meatcutter	108	23
Metal Fabricator (Fitter)	537	42
Mobile Crane Operator - Hydraulic 80 tonnes and under	35	-
Mobile Crane Operator - Hydraulic unlimited tonnage	10	-
Mobile Crane Operator - Lattice Boom Friction Crane	105	-
Mobile Crane Operator - Lattice Boom Hydraulic Crane	9	-
Motor Vehicle Body Repairer (Metal & Paint) - Automotive Collision Repair Technician	308	24
Motorcycle Mechanic	99	5
Painter And Decorator	384	14
Parts and Warehousing Person 1	87	19
Partsperson	60	-
Petroleum Equipment Installer	6	-
Petroleum Equipment Service Technician	18	-
Piledriver And Bridgeworker	99	-
Plumber	2,996	122
Power Line Technician	292	-
Production Horticulturist	97	76
Professional Cook	2,887	297
Railway Car Technician	56	-
Recreation Vehicle Service Technician	63	1
Refrigeration and Air Conditioning Mechanic (Refrigeration Mechanic)	912	20
Residential Building Maintenance Worker	23	-
Residential Framing Technician	3	-
Residential Steep Roofer	40	-
Rig Technician	479	
Roofer (Roofer, Damp and Waterproofer)	428	12





Industry Training Program	Number of Active Apprenticeships	Number of Active Youth (SSA) Apprenticeships ¹
Saw Filer	107	-
Security Systems Technician	85	-
Sheet Metal Worker	647	15
Sprinkler System Installer	343	6
Steamfitter-Pipefitter	785	4
Tilesetter	22	2
Tool and Die Maker	2	-
Tower Crane Operator	38	-
Transport Trailer Technician	29	1
Truck and Transport Mechanic	744	50
Utility Arborist	146	1
Water Well Driller	6	2
Welder	1,437	84
Grand Total	38,173	1,981

Note:

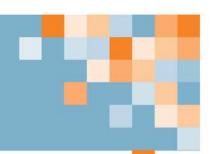
1. In August 2015, ITA has improved its methodology to track youth participating in trades training programs and as a result, future participants in the youth ACE IT program will no longer register as youth apprenticeships. ACE IT apprenticeships will be phased out over the next 12 months and the Number of Active Youth Apprenticeships will continue to represent SSA apprenticeships.



New Apprenticeship Registrations by Industry Training Program Fiscal* 2015/16 – Registered November, 2015

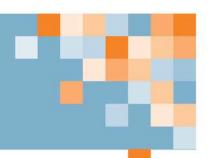
Industry Training Program	Number of New Apprenticeships
Aircraft Maintenance Technician	1
Arborist Technician	4
Architectural Sheet Metal Worker	5
Asphalt Paving/Laydown Technician	2
Automotive Glass Technician	4
Automotive Painter (Automotive Refinishing Technician)	1
Automotive Refinishing Prep Technician	6
Automotive Service Technician	46
Baker	36
Boom Truck Operator - Stiff Boom unlimited tonnage	1
Bricklayer (Mason)	4
Cabinetmaker (Joiner)	18
Carpenter	128
Concrete Finisher (Cement Mason)	4
Construction Craft Worker	3
Construction Electrician (Electrician)	143
Domestic/Commercial Gasfitter (Class B)	21
Drywall Finisher	1
Floor Covering Installer	2
Glazier	5
Hairstylist (Cosmetologist)	20
Heavy Duty Equipment Technician	25
Heavy Equipment Operator	4
Industrial Electrician	2





Industry Training Program	Number of New Apprenticeships
Industrial Mechanic (Millwright)	15
Instrumentation and Control Technician (Industrial Instrument Mechanic)	6
Insulator (Heat and Frost) (Heat & Frost Insulator)	4
Ironworker (Generalist)	9
Ironworker (Reinforcing)	2
Landscape Horticulturist	13
Lather (Interior Systems Mechanic) (Wall & Ceiling Installer)	3
Machinist	1
Marine Mechanical Technician	3
Meatcutter	2
Metal Fabricator (Fitter)	11
Mobile Crane Operator - Hydraulic 80 tonnes and under	2
Mobile Crane Operator - Lattice Boom Friction Crane	2
Mobile Crane Operator - Lattice Boom Hydraulic Crane	1
Motor Vehicle Body Repairer (Metal & Paint) - Automotive Collision Repair Technician	8
Motorcycle Mechanic	11
Painter And Decorator	6
Parts and Warehousing Person 1	1
Partsperson	2
Piledriver And Bridgeworker	1
Plumber	73
Power Line Technician	1
Professional Cook	126
Recreation Vehicle Service Technician	2
Refrigeration and Air Conditioning Mechanic (Refrigeration Mechanic)	20
Residential Building Maintenance Worker	13
Residential Steep Roofer	3
Rig Technician	5





Industry Training Program	Number of New Apprenticeships
Roofer (Roofer, Damp and Waterproofer)	18
Saw Filer	3
Security Systems Technician	4
Sheet Metal Worker	27
Sprinkler System Installer	12
Steamfitter-Pipefitter	20
Transport Trailer Technician	1
Truck and Transport Mechanic	20
Utility Arborist	2
Welder	80
Grand Total	1,019

^{*} April 1 - March 31